

Stage 1

Dr. No

Rules: Practical Shooting Handbook, Latest Edition



START POSITION: Toes touching front fault line.

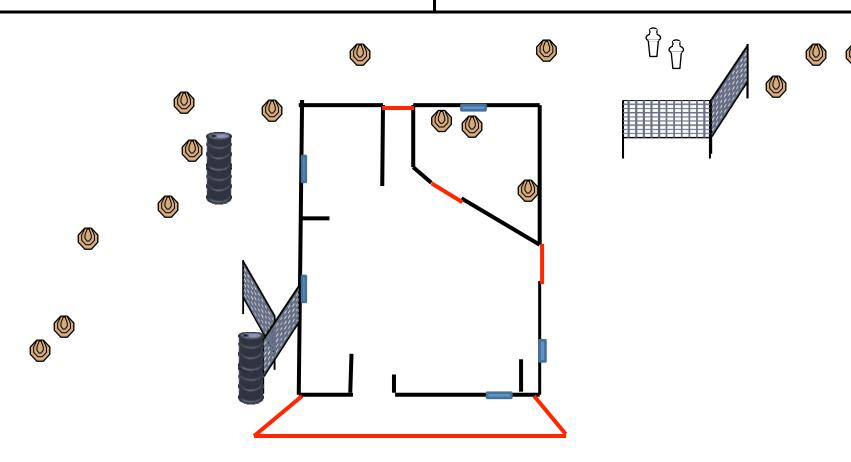
GUN READY CONDITION: Gun loaded and holstered

PCC buttstock touching belt

STAGE PROCEDURE: Engage targets as they become available.

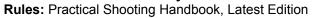
SCORING: Comstock, 32 rounds TARGETS: 15 cardboard, 2 steel

SCORED HITS: Best 2 per cardboard, steel must fall





Casino Royale





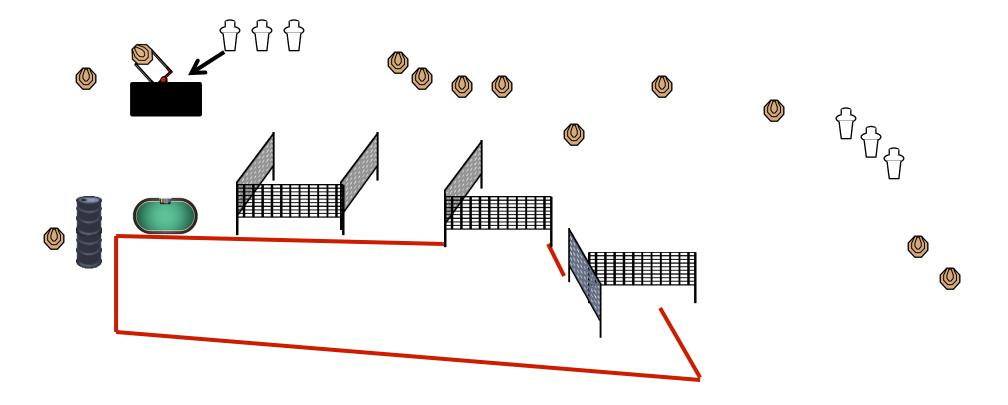
| START POSITION: Seated at poker table both hands holding cards. | |
|---|--|
| GUN READY CONDITION: Gun loaded on table. | |

STAGE PROCEDURE: Engage targets as they become available. P1,

activates SW1.

SCORING: Comstock, 30 rounds TARGETS: 12 cardboard, 6 steel

SCORED HITS: Best 2 per cardboard, steel must fall





2

Rules: Practical Shooting Handbook, Latest Edition



START POSITION: Straddling start stick, heels touching fault line, wrists below belt

GUN READY CONDITION: Gun loaded and holstered

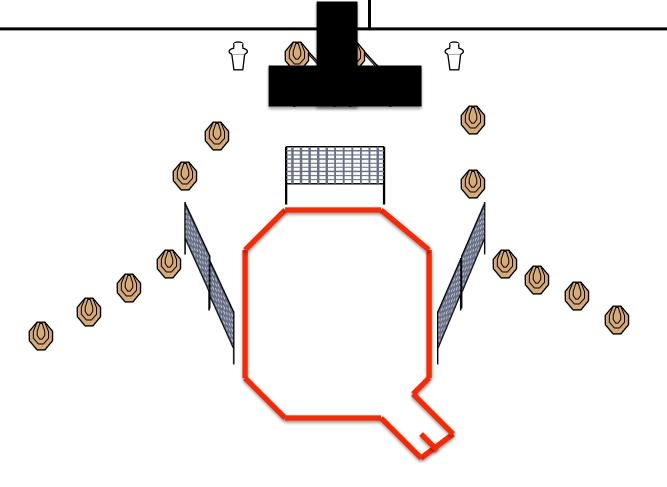
PCC: Buttstock on belt

SCORING: Comstock, 30 rounds TARGETS: 14 cardboard, 2 steel

STAGE PROCEDURE: On signal, engage targets from within shooting

area. P1 activates SW 1, P2 activates SW 2

SCORED HITS: Best 2 per cardboard, steel must fall





Stage 4

Live and Let Die

Rules: Practical Shooting Handbook, Latest Edition



START POSITION: Standing anywhere both feet outside the shooting area, wrist above respective shoulders. PCC same

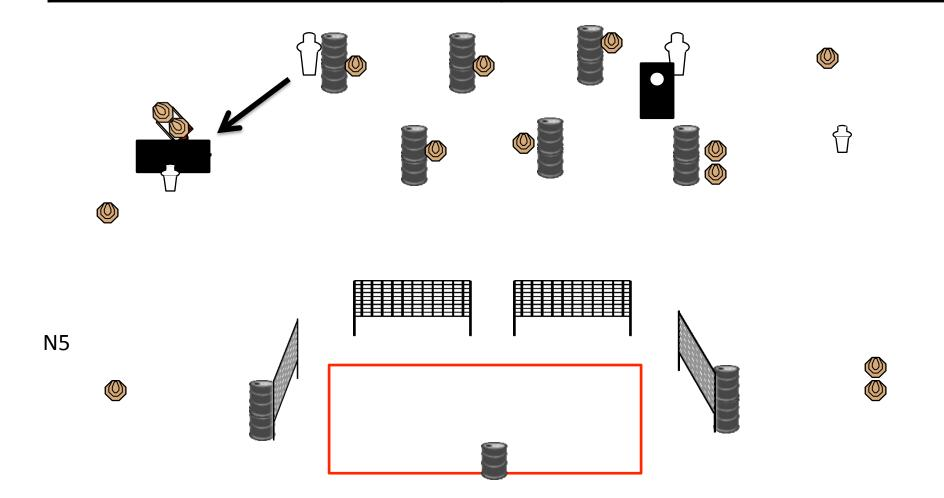
GUN READY CONDITION: Gun Unloaded on barrel, magazines on belt

STAGE PROCEDURE: On signal engage targets from within shooting

area. PP 2 activates SW1 and 2.

SCORING: Comstock, 32 Rounds TARGETS: 14 cardboard, 4 steel

SCORED HITS: Best 2 per cardboard, steel must fall





Stage 5

Thunderball

Rules: Practical Shooting Handbook, Latest Edition



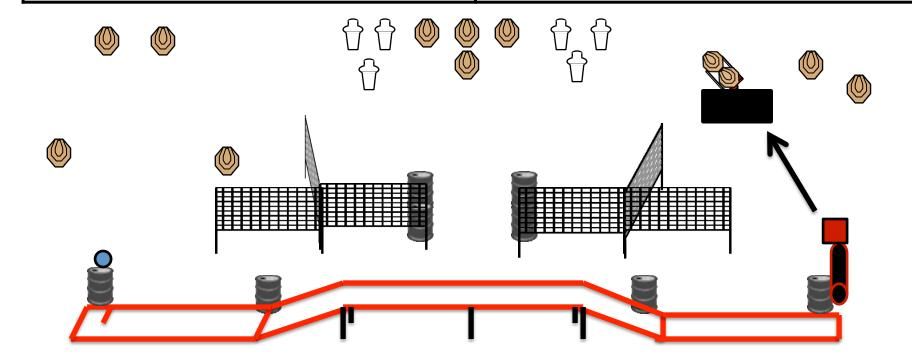
START POSITION: Straddling start stick, toes touching fault line. Both hands touching ball on barrel. PCC, same toes, one hand holding PCC, the other touching ball on barrel.

GUN READY CONDITION: Gun loaded and holstered

SCORING: Comstock, 30 Rounds TARGETS: 12 cardboard, 6 steel

STAGE PROCEDURE: On signal engage targets from within shooting area. Ball must be put through tube to activate swinger 1 and 2. Firearms may be placed on barrels after the start in a safe condition.

SCORED HITS: Best 2 per cardboard, steel must fall





Stage 6

Man With The Golden Gun

Rules: Practical Shooting Handbook, Latest Edition



START POSITION: Heels touching rear faultline, both hands holding golden gun (non firing prop) pointed at any target. PCC Weak hand holding rifle, muzzle downrange, strong hand holding prop gun pointed at any target.

GUN READY CONDITION: Gun loaded and holstered

PCC: Buttstock on belt

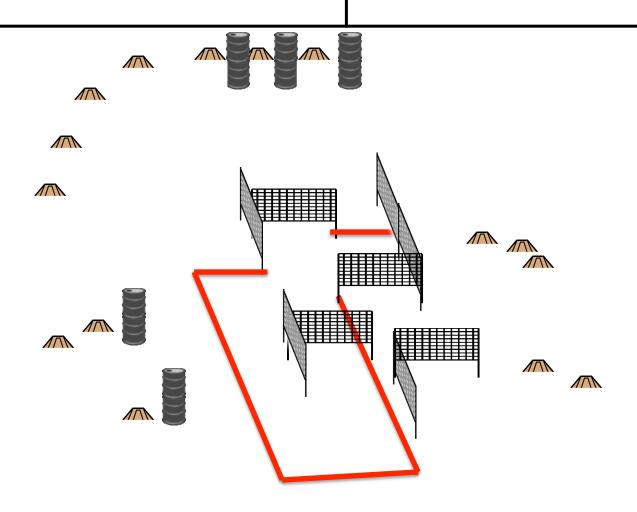
STAGE PROCEDURE: On signal engage targets from within shooting

area.

SCORING: Comstock, 30 rounds

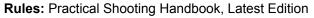
TARGETS: 15 cardboard

SCORED HITS: Best 2 per cardboard START-STOP: Audible / Last Shot





Moonraker





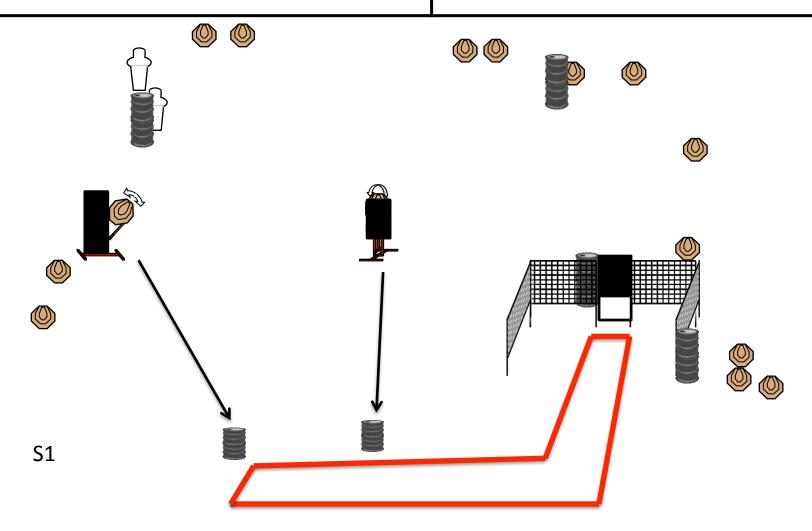
START POSITION: Standing anywhere inside the shooting area, strong hand holding pliers. PCC same

GUN READY CONDITION: Gun loaded and holstered, PCC buttstock on belt

STAGE PROCEDURE: On signal engage targets from within shooting area. Cutting red wire opens drop out 1. Pull cable 2 holds open MT

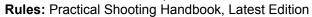
SCORING: Comstock, 32 Rounds TARGETS: 15 cardboard, 2 steel

SCORED HITS: Best 2 per cardboard, steel must fall





From Russia, with Love





START POSITION: Standing anywhere in the shooting area, wrist below belt. PCC stock on shoulder.

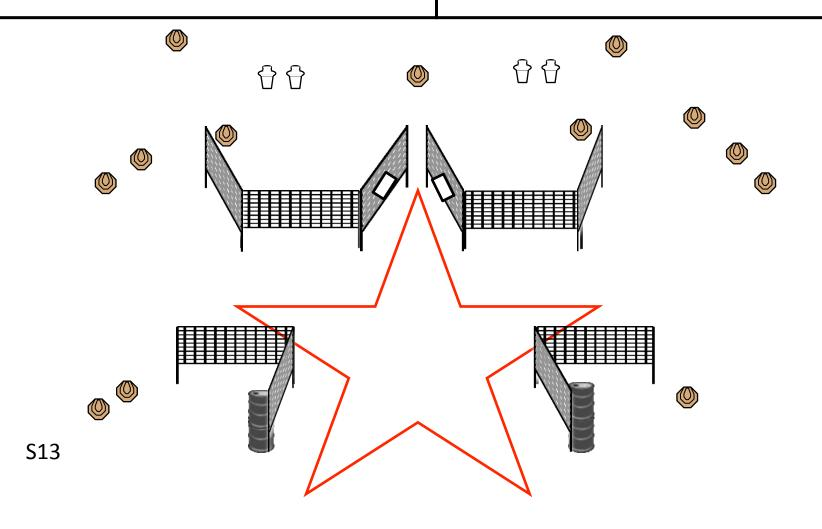
GUN READY CONDITION: Gun loaded and holstered

SCORING: Comstock, 30 Rounds TARGETS: 13 cardboard, 4 steel

STAGE PROCEDURE: On signal engage targets from within shooting

SCORED HITS: Best 2 per cardboard, steel must fall

area.





Octopussy

Rules: Practical Shooting Handbook, Latest Edition



GUN READY CONDITION: Gun loaded and holstered

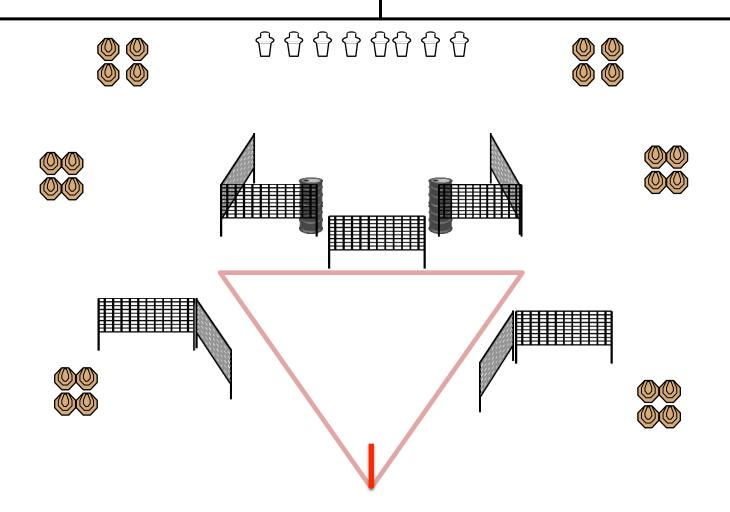
PCC: Buttstock on belt

STAGE PROCEDURE: On signal, engage targets from within shooting

area

SCORING: Comstock, 32 rounds TARGETS: 24 cardboard, 8 steel

SCORED HITS: Best 1 per cardboard, steel must fall





Shaken Not Stirred

Rules: Practical Shooting Handbook, Latest Edition



| START POSITION: Straddlir | g start stick, heels touching | g fault line, wrists below belt |
|---------------------------|-------------------------------|---------------------------------|
|---------------------------|-------------------------------|---------------------------------|

GUN READY CONDITION: Gun loaded and holstered

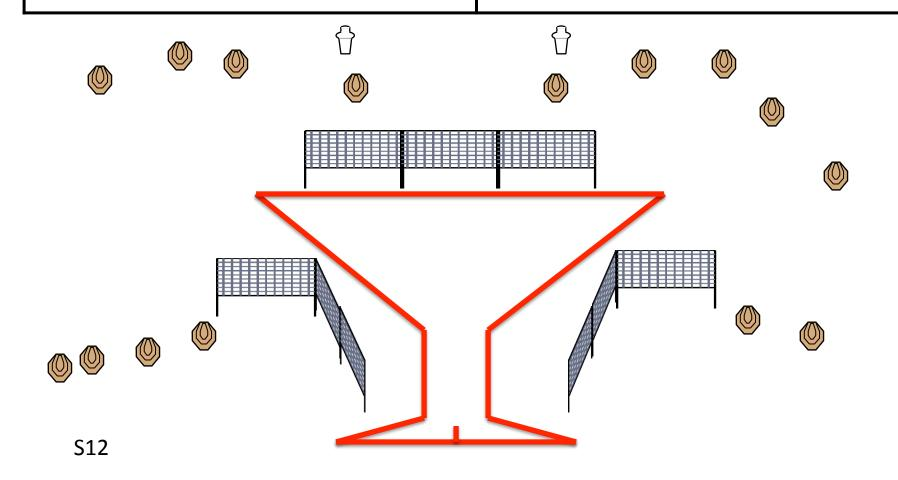
PCC: Buttstock on belt

STAGE PROCEDURE: On signal, engage targets from within shooting

area

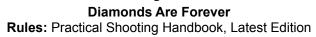
SCORING: Comstock, 32 rounds TARGETS: 15 cardboard, 2 steel

SCORED HITS: Best 2 per cardboard, steel must fall





Stage 11





| | Γ POSITION: Standing straddling start stick, toes touching fault line. Wrists below belt. | | |
|---|---|--|--|
| | | SCORING: Comstock, 29 rounds TARGETS: 8 cardboard, 13 steel | |
| I STAGE FINDSEDUINE. OH SIUHAI EHUAUE LATUELS HOHI WILHIH SHOOLIHU II | | SCORED HITS: Best 2 per cardboard, steel must fall START-STOP: Audible / Last Shot | |

