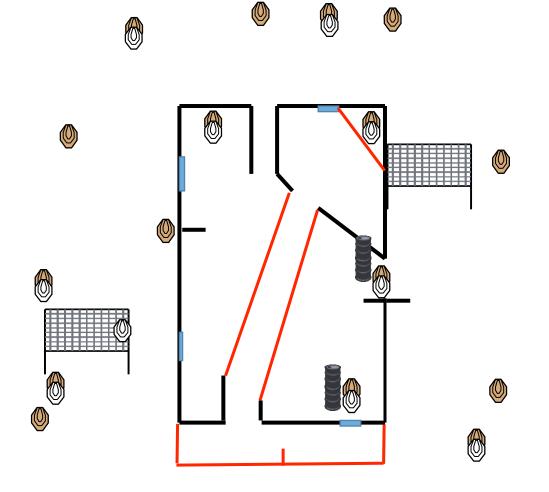
<b>E</b>
----------

Stage 1 "Wahoo"



Course Designer: Jenx Rules: Practical Shooting Handbook, Latest Edition

START POSITION: Straddling start stick, wrists above respective shoulders			
GUN READY CONDITION: Loaded and Holstered	SCORING: Comstock, Long Course, 32 rounds, 160 points		
	TARGETS:16 Classic,SCORED HITS:best 2 per paperSTART-STOP:Audible-last shotPENALTIES:as per current USPSA rule book		



N2



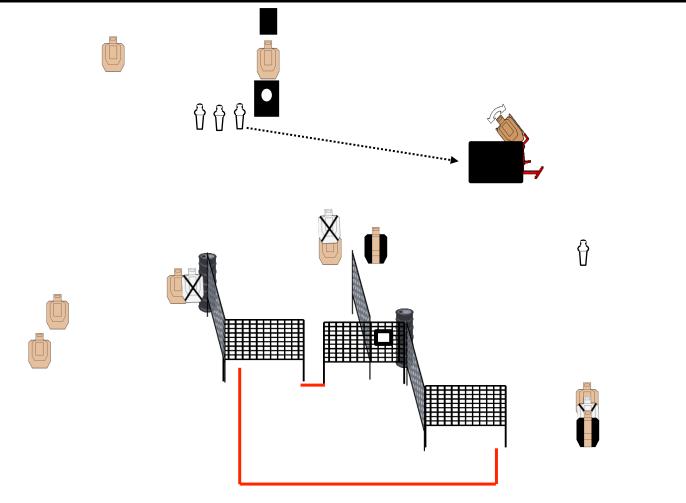
Stage 2 "Snooked"



Course Designer: Jenx Rules: Practical Shooting Handbook, Latest Edition

START POSITION: Stranding anywhere in the shooting area, wrists below bottom edge of belt.

GUN READY CONDITION: Loaded and Holstered	SCORING: Comstock, Long Course, 24 rounds, 120 points	
within the latit lines. FF5 activates swinger 1 which remains visible.	TARGETS:10 Metric, 4 poppersSCORED HITS:best 2 per paperSTART-STOP:Audible-last shotPENALTIES:as per current USPSA rule book	

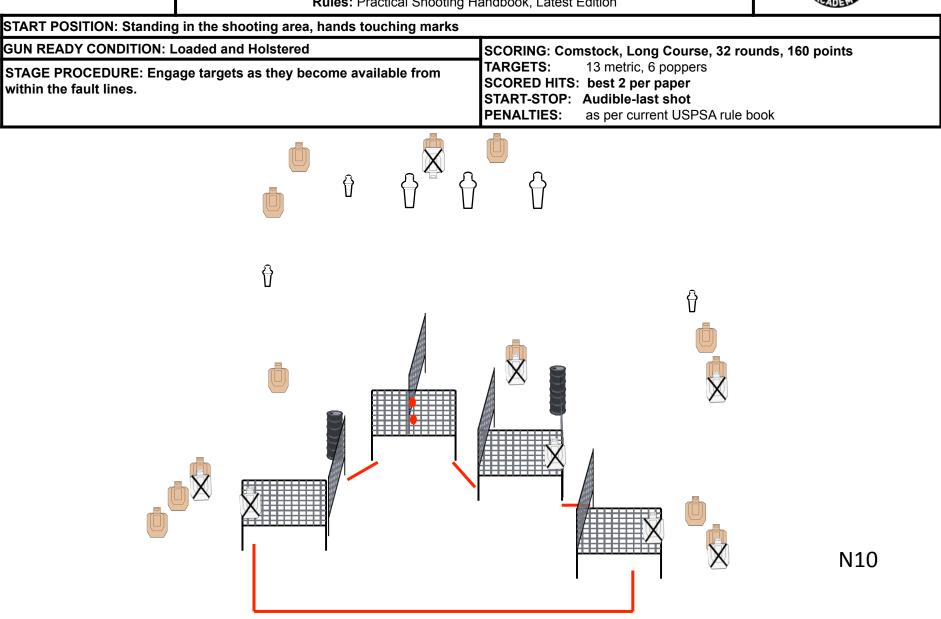


Ν3



Stage 3 "Marlin"





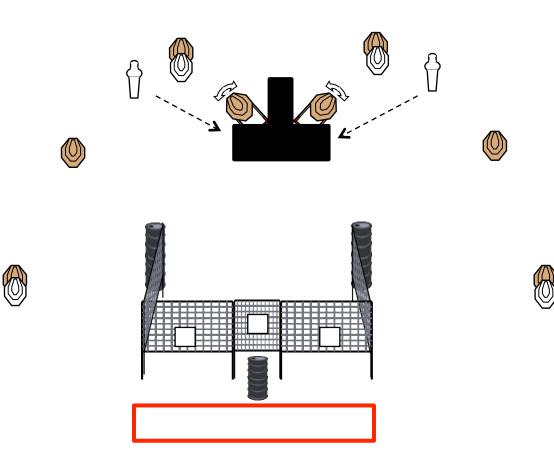


Stage 4 "Sails"



Course Designer: Jenx Rules: Practical Shooting Handbook, Latest Edition

START POSITION: Standing in shooting area hands touching legs below belt.			
GUN READY CONDITION: Unloaded lying flat on barrel, all magazines on belt.	SCORING: Comstock, Medium Course, 18 rounds, 90 points TARGETS: 8 Classic, 2 poppers		
within the fault lines. PP1 activates SW1. PP 2 activates SW 2. both	SCORED HITS: best 2 per paper START-STOP: Audible-last shot PENALTIES: as per current USPSA rule book		



N4



Stage 5 "Trigger"

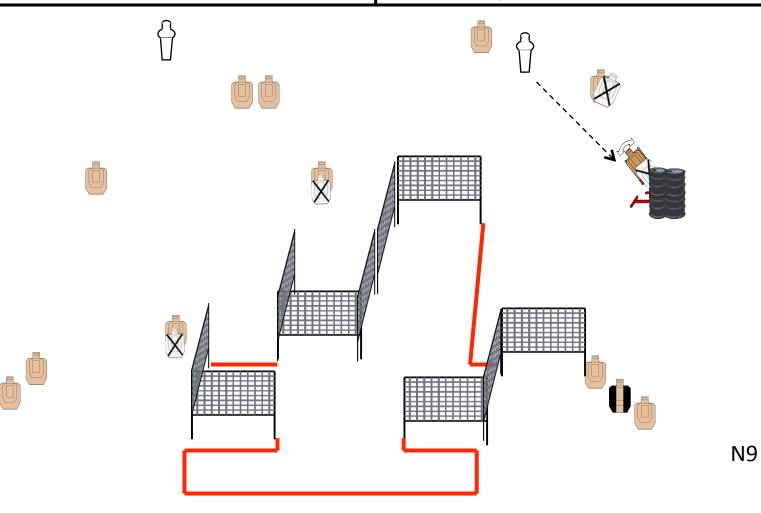


140 points

Course Designer: Jenx Rules: Practical Shooting Handbook, Latest Edition

START POSITION: Standing anywhere in the shooting area, wrists below bottom edge of belt			
GUN READY CONDITION: Loaded and Holstered SCORING: Comstock, Long Course			
STAGE PROCEDURE: Engage targets as they become available from	<b>TARGETS:</b> 13 metric, 2 poppers		
within the fault lines. PP2 activates SW 1 which remains visible.	SCORED HITS: best 2 per paper		

SCORED HITS: best 2 per paper START-STOP: Audible-last shot PENALTIES: as per current USPSA rule book

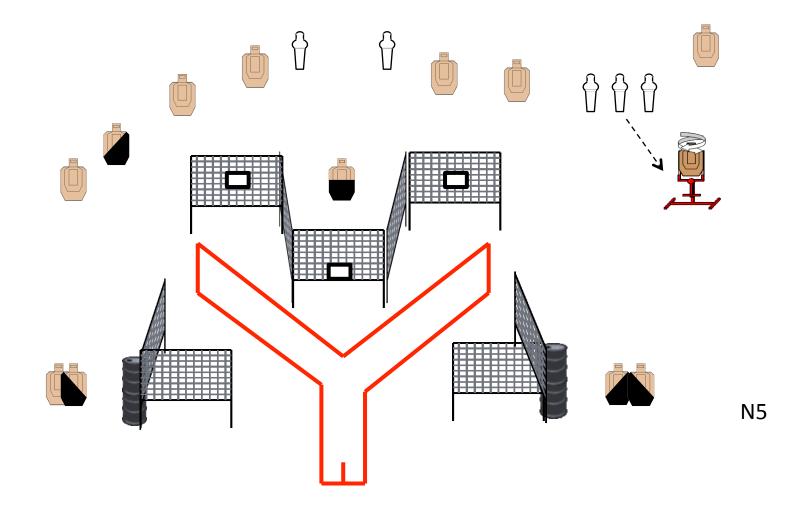




Stage 6 "Hogs"



START POSITION: Straddling start stick, heels touching rear fault line, palms pressed together			
GUN READY CONDITION: Loaded and Holstered	SCORING: Comstock, Long Course, 31 rounds, 155 points		
I WILLING LINE JAULT INTES. FF4 ALLIVALES DTT. WINCH UDES NULTEINAIN VISIDIE.	TARGETS:13 metric, 5 poppersSCORED HITS:best 2 per paperSTART-STOP:Audible-last shotPENALTIES:as per current USPSA rule book		

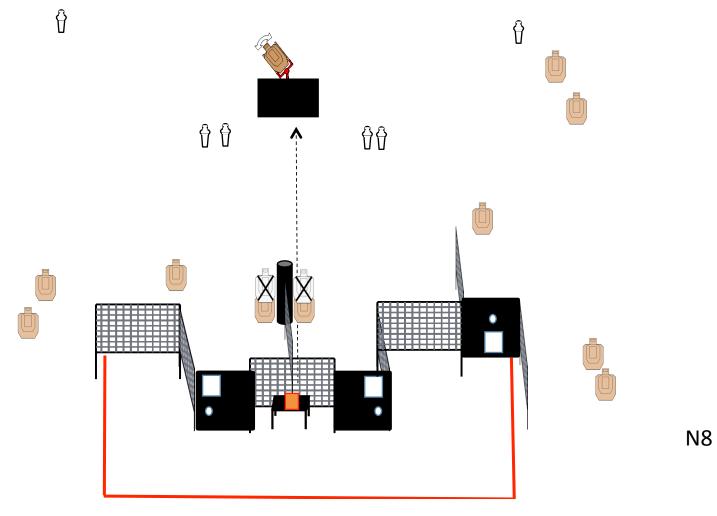




Stage 7 "Spiny"



START POSITION: Standing in shooting area, hands touching head above ears			
GUN READY CONDITION: Loaded and Holstered	SCORING: Comstock, Long Course, 28 rounds, 140 points		
within the fault lines. Dowel opens ports, dowel begins inside closed box on table, opening box activates swinger which remains visible	TARGETS:11 metric, 6 poppersSCORED HITS:best 2 per paperSTART-STOP:Audible-last shotPENALTIES:as per current USPSA rule book		





## Stage 8



N6



# Life's Little Problems

RULES: USPSA Handgun Competition Rules, current edition COURSE DESIGNER: US Nationals Design Team

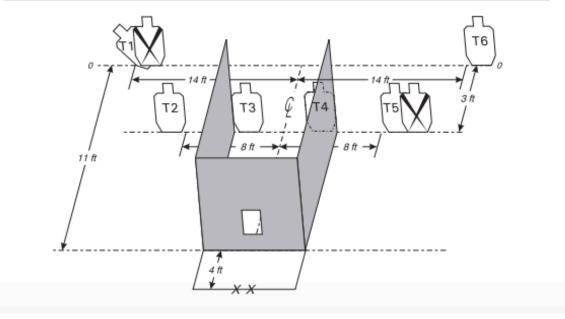
START POSITION: Standing in shooting area, heels against the marks, hands relaxed at sides. Handgun is loaded and holstered as per ready condition in rule 8.1.1 and 8.1.2.

### STAGE PROCEDURE

On signal, draw and engage targets while remaining in the shooting area.

#### SCORING

SCORING: Comstock, 12 rounds, 60 points TARGETS: 6 Metric SCORED HITS: Best 2/paper START - STOP: Audible - Last shot PENALTIES: Per current edition of USPSA Handgun Competition Rules



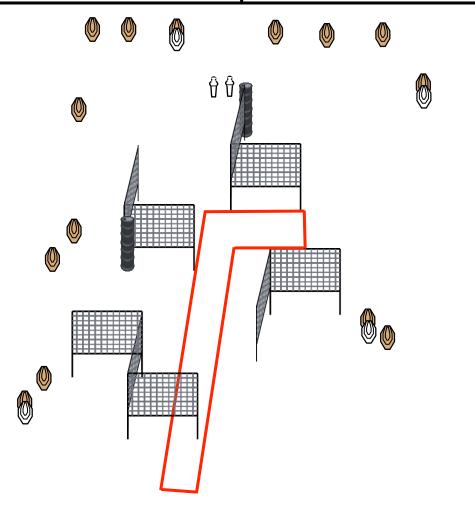


Stage 9 "Kings"



Course Designer: Jenx Rules: Practical Shooting Handbook, Latest Edition

START POSITION: Standing anywhere in the shooting area, wrist below bottom edge of belt			
GUN READY CONDITION: Loaded and Holstered	SCORING: Comstock, Long Course, 30 rounds, 150 points		
STAGE PROCEDURE: Engage targets as they become available from within the fault lines	TARGETS:14 Classic, 2 poppersSCORED HITS:best 2 per paperSTART-STOP:Audible-last shotPENALTIES:as per current USPSA rule book		



Ν7

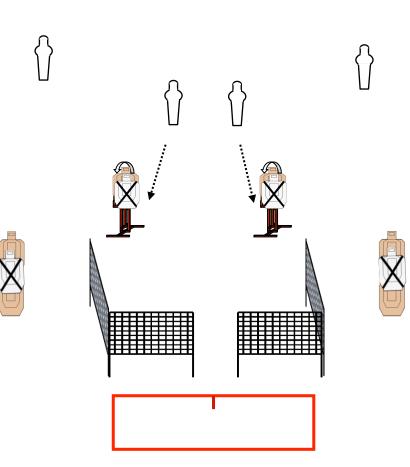


Stage 10 "Crappie"



Course Designer: Jenx Rules: Practical Shooting Handbook, Latest Edition

START POSITION: Straddling start stick, palms pressed together			
GUN READY CONDITION: Loaded and Holstered	SCORING: Comstock, Medium Course, 16 rounds, 80 points		
within the fault lines. PP2 activates MT1, PP 3 activates MT 2, both targets remain visible.			
	PENALTIES: as per current USPSA rule book		



S14



Stage 11 "Gar"



START POSITION: Standin	g in shooting area, toes touching rear fault line, wrists abover respective shoulders

GUN READY CONDITION: Loaded and Holstered	SCORING: Comstock, Short Course, 8 rounds, 40 points	
within the fault lines. PP2 & PP3 activates SW 1 which remains visible.	TARGETS:2 Classic, 4 poppersSCORED HITS:best 2 per paperSTART-STOP:Audible-last shotPENALTIES:as per current USPSA rule book	







## Stage 12 "Black Drum"



	9	,		
START POSITION: Standing in shooting area, palms flat on ears (or ear muffs)				
GUN READY CONDITION: Unloaded Lying fla	t on table	SCORING: Con	nstock, Medium Course, 10	rounds, 60 points
STAGE PROCEDURE: On signal load firearn array or steel array with the require number mandatory reload and engage remaining array required when switching arrays.	of rounds, perform a	SCORED HITS: START-STOP:	3 metric, 4 poppers best 2 per paper Audible-last shot as per current USPSA rule b	ook

